## District 356 C

1

0

-1

-2

-3 -4 2

2011-2012

0

-3

2015-2016

Year	New Clubs	Dropped Clubs	Gain/ Loss Clubs	New Members	Charter Members	Reinstate Members	Transfer Members	Total Member Added	Total Members Dropped	Gain/ Loss Members
2011-2012	2	-1	1	613	61	70	4	748	-1017	-269
2012-2013	2	-3	-1	508	60	31	3	602	-797	-195
2013-2014	0	-3	-3	664	0	28	4	696	-805	-109
2014-2015	4	-4	0	827	128	23	4	982	-662	320
2015-2016	3	-3	0	585	98	57	10	750	-866	-116
Average	2	-3	-1	639	69	42	5	756	-829	-74
					Club	)S				
4										
2							4			

-3

Dropped Clubs Gain/Loss Clubs

-3

2013-2014

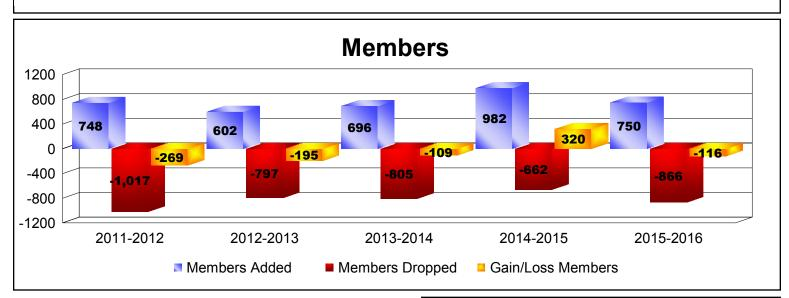
0

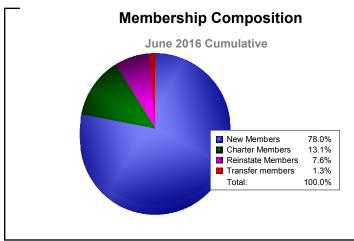
-1

-3

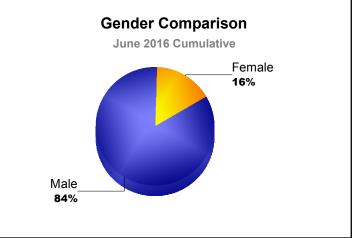
2012-2013

New Clubs





2



3

0

-4

2014-2015